



**BF1630-XXX** 

**STANDARD: TG3 Thermostatic Shower System** 

### **SPECIFICATIONS**



#### **Components included**

- BF1380-XXX\*: Rainhead with 90° wall arm
- 102845-XXX\*: 2-jet handshower (2 direct functions and 1 shared function)
- 101328-XXX\*: Wallbar
- 101620-XXX\*: 60" flexible and soft PVC hose •
- BF1118-XXX\*: AQUATONIK<sup>™</sup> type T/P 1/2" valve and • decorative trim
- BF1628-XXX\*: CalGreen 1/2" Volume control valve 3-way ٠ diverter and decorative trim (3 direct positions, 2 shared positions and 1 closed position)
- 101228-XXX\*: Wall outlet .
- 101528-XXX\* : Tub spout
- \* XXX means that the finish color must be specified.

#### **Colors (Finishes)**

- Chrome: BF1630-110 •
- Brushed Nickel PVD: BF1630-120 .

#### Certifications

The specified model meets or exceeds the following standards; ASME A112.18.1 / CSA B125.1

ICC A117.1

•



See the following sheets for the technical features of each component.

#### **Installation Notes**

This product must be installed following the installation instructions provided.

#### WARRANTY

Kalia Inc. guarantees all aspects of its products to be free of defects in material and workmanship for normal residential use. Refer to the warranty included with the Kalia products for details.



1355, 2<sup>nd</sup> Street Sainte-Marie (Quebec) Canada G6E 1G9

T 418-387-9090 1-877-GO-KALIA (1-877-465-2542) **F** 418-387-9089

KaliaStyle.com f 🛛 🛱 🛗



# BF1380 STANDARD: Rainhead and 90° Wallarm SPECIFICATIONS

#### Features

- Water 1/2" male inlet NPT
- Dimensions: 200 x 200mm (7 7/8" x 7 7/8")
- Anti-scale system with soft sprays
- Adjustable orientation swivel
- PVD finish (Physical Vapour Deposit): A high technology process that protects the surface finish for increased durability

#### **Colors (Finishes)**

- Chrome : BF1380-110
- Brushed Nickel PVD : BF1380-120

#### Certifications

*The specified model meets or exceeds the following standards;* 

• ASME A112.18.1 / CSA B125.1



Canada G6E 1G9

## Packaging

- **Dimensions**: 406mm x 324mm x 133mm (16" x 12 3/4" x 5 1/4")
- Volume: 0.62 cu ft (0.018 cu m)
- Total weight: 2.15 lb (0.975 kg)

#### Maximum flow rate

9.5 liters/min. (2.5 gallons/min.) at 80 psi



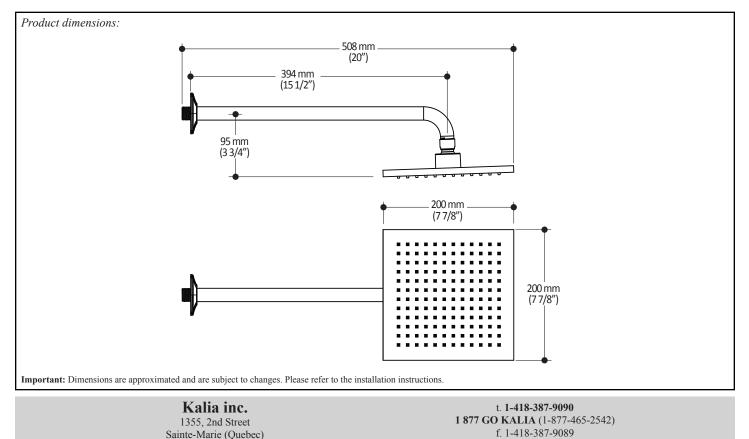
#### **Installation Notes**

This product must be installed following the installation instructions provided.

## WARRANTY

Kalia Inc. guarantees all aspects of its products to be free of defects in material and workmanship for normal residential use. **Refer to the warranty included with the Kalia products for details**.

www.KaliaStyle.com





# 102845 STANDARD : 2-Jet Handshower SPECIFICATIONS

#### Features

- Dimension: 102mm (4")
- Anti-scale system with soft sprays
- Water G1/2 male inlet
- 2 direct positions and 1 shared position
- PVD finish (Physical Vapour Deposit): A high technology process that protects the surface finish for increased durability

#### Colors (Finishes)

- Chrome : 102845-110
- Brushed Nickel PVD : 102845-120

### Certifications

*The specified model meets or exceeds the following standards;* 

• ASME A112.18.1 / CSA B125.1



Sainte-Marie (Quebec)

Canada G6E 1G9

#### Packaging

- **Dimensions**: 305mm x 117mm x 92mm (12" x 4 5/8" x 3 5/8")
- Volume: 0.12 cu ft (0.003 cu m)
- Total weight: 0.62 lb (0.28 kg)

#### Maximum flow rate

9.5 liters/min. (2.5 gallons/min.) at 80 psi



#### **Installation Notes**

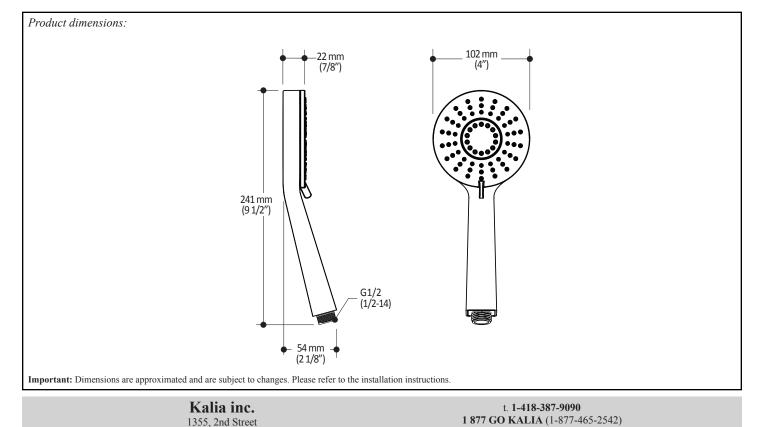
This product must be installed following the installation instructions provided.

# WARRANTY

Kalia Inc. guarantees all aspects of its products to be free of defects in material and workmanship for normal residential use. **Refer to the warranty included with the Kalia products for details**.

f. 1-418-387-9089

www.KaliaStyle.com



11/14

# 



# **101328** Wallbar for Handshower

## **SPECIFICATIONS**

#### Features

- Total height of 762mm (30")
- Locking system of 1/4 turn
- PVD finish (Physical Vapour Deposit): A high technology process that protects the surface finish for increased durability

#### **Colors (Finishes)**

- Chrome : 101328-110
- Brushed Nickel PVD : 101328-120

#### Packaging

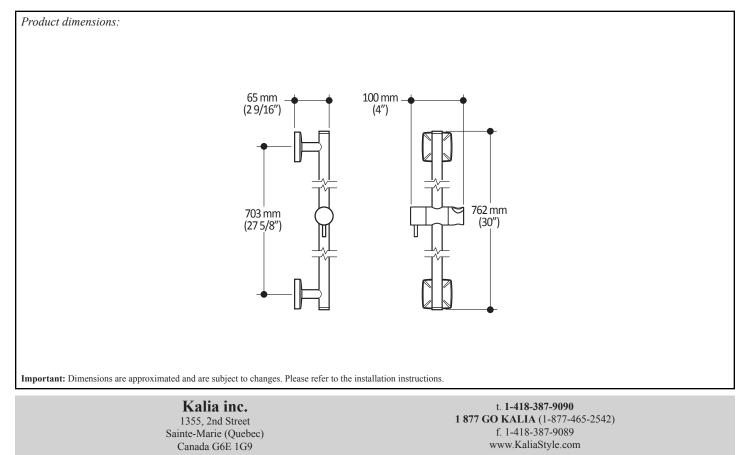
- Dimensions: 832mm x 152mm x 89mm (32 3/4" x 6" x 3 1/2")
- Volume: 0.40 cu ft (0.011 cu m)
- Total weight: 1.9 lb (0.86 kg)

#### **Installation Notes**

This product must be installed following the installation instructions provided.

#### WARRANTY

Kalia Inc. guarantees all aspects of its products to be free of defects in material and workmanship for normal residential use. **Refer to the warranty included with the Kalia products for details**.



04/12



# **BF1118**

AQUATONIK<sup>™</sup> type T/P 1/2" valve and decorative trim

## **SPECIFICATIONS**

#### **Features**

- Solid brass construction
- No visible screw
- Integrated service stops with check valve
- Male water inlet 1/2NPT threaded or welded
- Can be installed back-to-back
- Total adjustment of 19 mm (3/4")

#### **Colors (Finishes)**

- Chrome : BF1118-110
- Brushed Nickel PVD : BF1118-120

#### Certifications

The specified model meets or exceeds the following standards:

- ASME A112.18.1 / CSA B125.1
- ICC A117.1



#### **Installation Notes**

Packaging

 $(14 \frac{5}{8} \times 7 \frac{1}{2} \times 8 \frac{1}{8})$ 

Maximum flow rate

Dimensions: 370 mm x 190 mm x 205 mm

Volume: 0.014 cu m (0.51 cu ft)

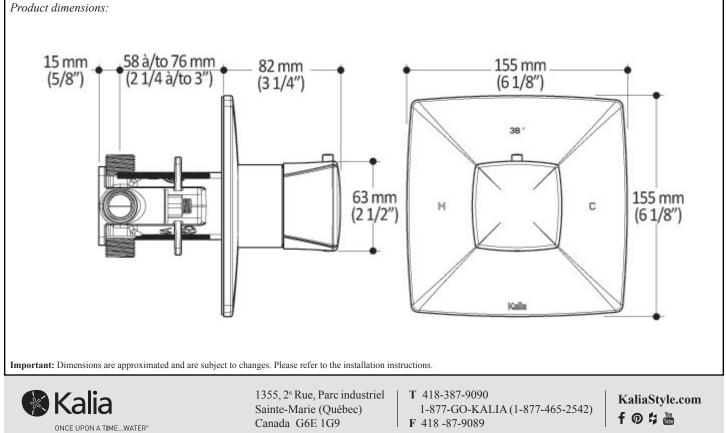
• 30 liters/min. (7.9 gallons/min.) at 60 psi

Total weight: 3.4 kg (7.5 lb)

This product must be installed following the installation instructions provided.

#### WARRANTY

Kalia Inc. guarantees all aspects of its products to be free of defects in material and workmanship for normal residential use. Refer to the warranty included with the Kalia products for details.



10/18

# 

**BF1628** 



# Cal Green 1/2" Volume Control Valve 3 Way Diverter and Decorative Trim

## **SPECIFICATIONS**

#### Features

- No visible screw
- Water 1/2" male inlet NPT threaded
- Solid brass construction
- Total adjustment of 19 mm (3/4")
- Support for better stability during installation included

#### **Colors (Finishes)**

- Chrome : BF1628-110
- Brush Nickel : BF1628-120

#### Packaging

- **Dimensions**: 305mm x 117mm x 92mm (12" x 4 5/8" x 3 5/8")
- Volume: 0.12 cu ft (0.003 cu m)
- Total weight: 2.2 lb (1.0 kg)

#### Maximum flow rate

• 1 outlet: 22 liters/min. (5.8 gallons/min.) at 60 psi



#### Certifications

The specified model meets or exceeds the following standards;

• ASME A112.18.1 / CSA B125.1



CalGreenICC A117.1

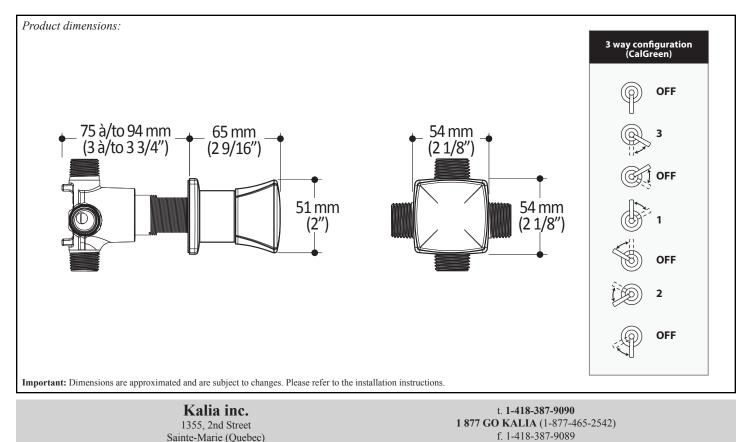
#### **Installation Notes**

www.KaliaStyle.com

This product must be installed following the installation instructions provided.

#### WARRANTY

Kalia Inc. guarantees all aspects of its products to be free of defects in material and workmanship for normal residential use. **Refer to the warranty included with the Kalia products for details**.



Canada G6E 1G9



# 101228 Wall Outlet **SPECIFICATIONS**

#### **Features**

- Water 1/2" female inlet NPT
- Water G1/2 male oulet
- Solid brass construction
- Check valve included
- PVD finish (Physical Vapour Deposit): A high • technology process that protects the surface finish for increased durability

#### **Colors (Finishes)**

- Chrome: 101228-110 •
- Brushed Nickel PVD: 101228-120

#### Certifications

The specified model meets or exceeds the following standards;

ASME A112.18.1 / CSA B125.1



#### Packaging

- **Dimensions**: 305mm x 117mm x 92mm (12" x 4 5/8" x 3 5/8")
- Volume: 0.12 cu ft (0.003 cu m)
- Total weight: 0.88 lb (0.40 kg)

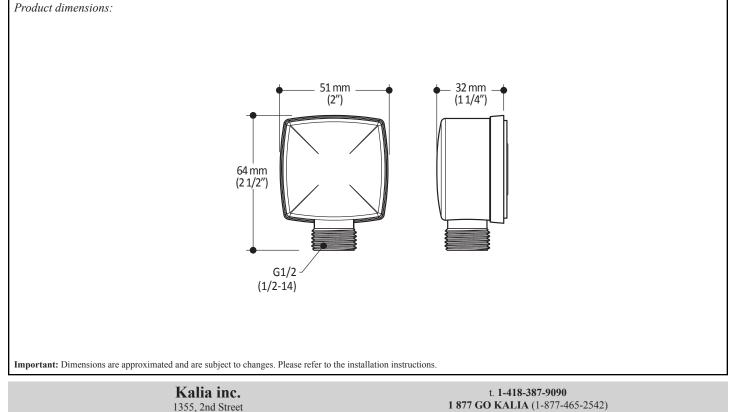


#### **Installation Notes**

This product must be installed following the installation instructions provided.

# WARRANTY

Kalia Inc. guarantees all aspects of its products to be free of defects in material and workmanship for normal residential use. Refer to the warranty included with the Kalia products for details.



Sainte-Marie (Quebec) Canada G6E 1G9

1877 GO KALIA (1-877-465-2542) f. 1-418-387-9089 www.KaliaStyle.com



# UMANI<sup>TM</sup> 101528 Tub Spout SPECIFICATIONS

#### Features

- Solid brass construction
- Hidden water jet
- High water flow
- Water 1/2" female inlet NPT
- PVD finish (Physical Vapour Deposit): A high technology process that protects the surface finish for increased durability

#### **Colors (Finishes)**

- Chrome : 101528-110
- Brushed Nickel PVD : 101528-120

#### Certifications

*The specified model meets or exceeds the following standards;* 

• ASME A112.18.1 / CSA B125.1



#### Packaging

- **Dimensions**: 305mm x 117mm x 92mm (12" x 4 5/8" x 3 5/8")
- Volume: 0.12 cu ft (0.003 cu m)
- Total weight: 1.10 lb (0.50 kg)



#### **Installation Notes**

This product must be installed following the installation instructions provided.

# WARRANTY

Kalia Inc. guarantees all aspects of its products to be free of defects in material and workmanship for normal residential use. **Refer to the warranty included with the Kalia products for details**.

